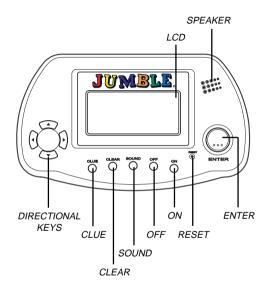
Congratulations on your purchase of Tiger's electronic JUMBLE!

Before you get started, here are a few things you should know to help you enjoy your game.



ON Used to turn the unit on

OFF Used to turn the unit off

SOUND Used to turn the sound on

and off

CLEAR Used to change letter

placements

CLUE Used to get help in the first

screen and to move between the surprise answer and the clue

ENTER Used to confirm letter/

spelling choices

DIRECTIONAL Used to move the cursor **KFYS** around the screen

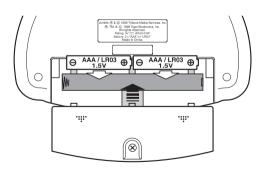
RESET Used to reset the game unit

LCD Displays jumbled words,

clues and surprise answers

INSERTING THE BATTERIES

Remove the screw in the battery compartment door on the back of the unit. Remove the battery compartment door. Insert 2 AAA/LR03 batteries, being careful to match the "+" and "-" as indicated. Replace the battery compartment door and screw.



TO ENSURE PROPER FUNCTION:

- DO NOT MIX OLD AND NEW BATTERIES
- DO NOT MIX ALKALINE, STANDARD OR RECHARGEABLE BATTERIES.
- BATTERY INSTALLATION SHOULD BE DONE BY AN ADULT.
- NON-RECHARGEABLE BATTERIES ARE NOT TO BE RECHARGED.
- RECHARGEABLE BATTERIES ARE TO BE REMOVED FROM THE TOY BEFORE BEING CHARGED (IF REMOVABLE).
- RECHARGEABLE BATTERIES ARE ONLY TO BE CHARGED UNDER ADULT SUPERVISION.
- ONLY BATTERIES OF THE SAME OR EQUIVALENT TYPE AS RECOMMENDED ARE TO BE USED.
- BATTERIES ARE TO BE INSERTED WITH THE CORRECT POLARITY.
- EXHAUSTED BATTERIES ARE TO BE REMOVED FROM THE TOY.
- THE SUPPLY TERMINALS ARE NOT TO BE SHORT-CIRCUITED.

OBJECT OF THE GAME


The object of the game is to solve the JUMBLE puzzles. A JUMBLE puzzle consists of four jumbled words, a clue and a surprise answer. Using the circled letters from the four jumbled words and the clue, solve the SURPRISE ANSWER. You must solve all four words correctly before advancing to the SURPRISE ANSWER.

LET'S PLAY

INSERT THE CARTRIDGE Clide the implicated contribute into

Slide the included cartridge into the slot on the bottom of the unit. The label on


the cartridge should face out. You should feel the cartridge click tightly into place.



TURN THE GAME ON - Press the ON button. You will see the title screen.

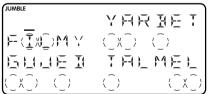
While in the title screen, you can adjust the contrast of the screen by using the UP DIRECTIONAL KEY (darker) or the DOWN DIRECTIONAL KEY (lighter). Press ENTER.

 The four jumbled words for the first puzzle will appear on the screen. Using the LEFT and RIGHT DIRECTIONAL KEYS, move the cursor under the letter you want to place in the first blank space. Press ENTER. The letter will be removed from the top line and placed into the first empty space on the bottom line.

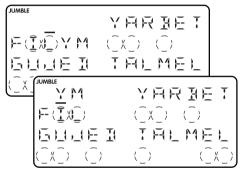


Repeat this process until all letters are placed. If you need a little help solving the word, press **CLUE**. The unit will place the correct letter in the first empty place.

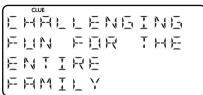
Once all the letters are placed on the bottom line, press ENTER.



If you spelled the word *incorrectly*, you
will hear a long beep. Press CLEAR to
remove letters one at a time (right to left)
from the bottom line. Then, repeat
steps 3 through 5.

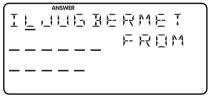


 If you spelled the word *correctly*, you will hear three quick beeps. Press the **DOWN DIRECTIONAL KEY** to move to the next word. Repeat steps 3 through 5. When you have correctly solved and entered all four words, the unit will display the CLUE for the SURPRISE ANSWER.



After reading the clue, press ENTER

The jumbled SURPRISE ANSWER will appear on the screen.



- 10. Using the LEFT and RIGHT DIRECTIONAL KEYS, solve the puzzle just like the four jumbled words. Press CLUE to review the clue screen. You can review the clue as often as needed. Once all the letters are placed, press ENTER.
- 11. If you solved the word(s) incorrectly, you will hear a long beep. Press CLEAR to remove letters one at a time (right to left) from the bottom row, and try again.
- 12. If you solved the word(s) correctly, you will hear three quick beeps. Then, the four jumbled words of the next puzzle will appear on the screen.
- You can turn off the game at any time.
 However, the unit will not save half-solved JUMBLE puzzles.

CAUTION



High temperature will destroy the unit. Do not leave unit in direct sunlight.



Do not use a pencil or pin to press the RESET switch. Use a ball-point pen.



Do not press the liquid crystal display and avoid heavy shock or the display may fail.



Clean only with a piece of soft dry cloth.

90-DAY LIMITED WARRANTY

Tiger Electronics, Inc. (Tiger) warrants to the original consumer purchaser of this product that the product will be free of defects in material or workmanship for 90 days from the date of original purchase. This warranty does not cover damages resulting from accident, negligence, improper service or use or other causes not arising out of defects in materials or workmanship.

During this 90-day warranty period, the product will either be repaired or replaced (at Tiger's option) without charge to the purchaser, when returned with proof of the date of purchase to either the dealer or to Tiger.

Product returned to Tiger without proof of the date of purchase or after the 90-day warranty period has expired, but prior to one year from the original date of purchase, will be repaired or replaced (at

Tiger's option) for a service fee of U.S.\$12.00. Payments must be by check or money order payable to Tiger Electronics, Inc.

The foregoing states the purchaser's sole and exclusive remedy for any breach of warranty with respect to the product.

All product returned must be shipped prepaid and insured for loss or damage to:

Tiger Electronics, Inc. Repair Dept. 980 Woodlands Parkway
Vernon Hills. Illinois 6006l U.S.A.

The product should be carefully packed in the original box or other packing materials sufficient to avoid damage during shipment. Include a complete written description of the defect, a check if product is beyond the 90-day warranty period, and your printed name. address and telephone number.

THIS WARRANTY IS IN LIEU OF ALL OTHER WARRANTIES AND NO OTHER REPRESENTATIONS OR CLAIMS OF ANY NATURE SHALL BE BINDING ON OR OBLIGATE TIGER IN ANY WAY. ANY IMPLIED WARRANTIES APPLICABLE TO THIS PRODUCT, INCLUDING WARRANTIES OF MERCHANTABILITY AND FITNESS FOR A PARTICULAR PURPOSE, ARE LIMITED TO THE NINETY (90) DAY PERIOD DESCRIBED ABOVE. IN NO EVENT WILL TIGER BE LIABLE FOR ANY SPECIAL, INCIDENTAL, OR CONSEQUENTIAL DAMAGES RESULTING FROM POSSESSION, USE, OR MALFUNCTION OF THIS TIGER PRODUCT.

Some states do not allow limitations as to how long an implied warranty lasts and/or exclusions or limitations of incidental or consequential damages, so the above limitations and/or exclusions of liability may not apply to you. This warranty gives you specific rights, and you may also have other rights which vary from state to state.



Jumble ® & © 1998 Tribune Media Services, Inc.

®, TM, & © 1998 Tiger Electronics, Inc. All rights reserved. 980 Woodlands Parkway Vernon Hills, Illinois 60061, U.S.A.

© 1998 Tiger Electronics - UK LLC. Belvedere House, Victoria Avenue Harrogate, North Yorkshire England HG1 1EL

For more information about Tiger Electronics, our products and special promotions, please visit our Web Site at: www.tigertoys.com.

PRINTED IN CHINA

For Ages 8 and up

STOREST CENTED STORES

MODEL 07-010

JUMBLE

ELECTRONIC Word Game



INSTRUCTION MANUAL

